Keysight Technologies Bench and System Switching Products

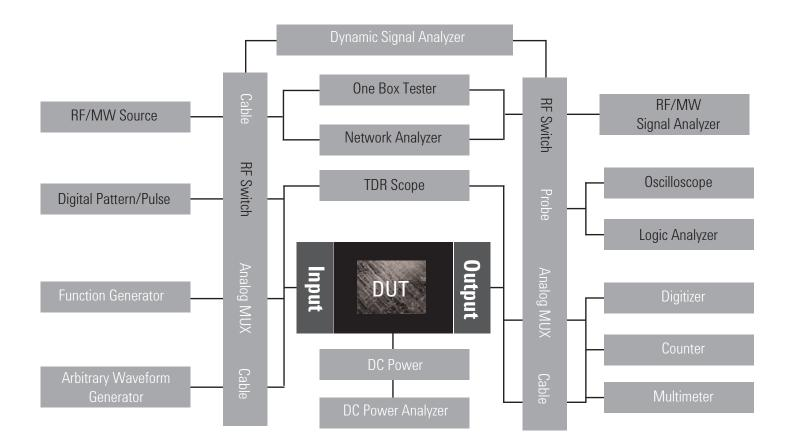


Selection Guide



Choose Keysight for Confidence in your Switching and Measurements

Keysight system and bench instruments surrounding your DUT



www.keysight.com

Integrate Confidently. Switch Confidently.

Measure Confidently ...only with Keysight

Whether you use switching to route signals for design verification applications or for complex automated functional test systems, reliable and repeatable switching is critical for your measurement accuracy. Keysight Technologies, Inc. switching ensures confidence in your measurement results.

- Reliable signal routing from DC to 67 GHz
- High quality, durable connections to your device under test
- Switch management features such as relay counters, switch verification and switch sequencer
- Compact, cost effective LAN, GPIB and USB solutions

Contents

34970A Data Acquisition/Switch System	4
34980A Multifunction Switch/Measure Unit	6
L4400 Series	8
USB Switching & Data Acquisition	10
3499 Switch Family	12
PXI Switches	14
VXI Switches	18
Electromechanical Switches	20
Solid State Switches	22
Switch Drivers	24
L449XA RF Switch Platforms	26
Custom Switch Solutions	28

www.keysight.com

34970A Data Acquisition/Switch System

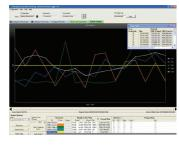
Dedicated data-acquisition performance at PC plug-in prices



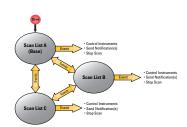
- Three-slot mainframe, choice of 8 plug-in modules
- Up to 60 2-wire mux or 96 2-wire matrix cross-points in one mainframe
- Built-in DMM with 6½ digits (22 bits) of resolution
- Scan rates of up to 250 channels/second
- Measures and converts 11 different input signals:temperature with thermocouples, RTDs, and thermistors; DC/AC volts; 2- and 4-wire resistance; frequency and period; DC/AC current
- Includes BenchLink Data Logger software to configure and control tests, display results and move data for further analysis

www.keysight.com/find/34970A

Model	Description								
34970A	3-slot mainframe with internal 6% digit DMM. GPIB, RS-232 and 50 K reading non-volatile memory with timestamp								
34970A Plug-in Modules	Description	Scan ch/sec	Max Voltage	Max Current	Comments				
34901A	20 ch. multiplexer (2/4-wire)	60	300 V	1 A	2 current channels (22 ch. total); built-in cold junction reference; connects to internal DMM				
34902A	16 ch. multiplexer (2/4 wire)	250	300 V	50 mA	Built-in cold junction reference; reed relays multi- plex inputs to internal DMM				
34903A	20-ch. actuator/GP switch	120	300 V	1 A	Form C (SPDT) switches; no connection to internal DMM				
34904A	4x8 matrix	120	300 V	1 A	2-wire, full crosspoint; no connection to internal DMM				
34905A	2 GHz dual 1:4 RF mux 50Ω	60	42 V	0.7 A	1 GHz through provided BNC-to-SMB adapter cables; no connection to internal DMM				
34906A	2 GHz dual 1:4 RF mux 75Ω	60	42 V	0.7 A	1 GHz through provided BNC-to-SMB adapter cables; no connection to internal DMM				
34907A	2, 8-bit digital I/O ports 26-bit, 100 kHz event counter 2,16-bit analogue outputs	NA	42 V 42 ±12 V	400 mA 10 mA	Open drain Gated, selectable input threshold; Earth referenced; calibrated; no connection to internal DMM				
34908A	40-ch. single-ended mux	60	300 V	1 A	Common low, no 4-wire meas. Built-in cold junction reference; connects to internal DMM				



Included BenchLink Data Logger software makes it easy to capture data for further analysis.



Keysight 34830A BenchLink Data Logger Pro allows for advanced data logging and decision making without programming

Options and Accessories

- Option 001 Delete Internal DMM
- Option 1CM Rack mount kit
- 34307A 10-pack of J-type thermocouples
- 34308A 5-pack of 10 k Ω thermistors

www.keysight.com/find/34970A

34980A Multifunction Switch/Measure Unit

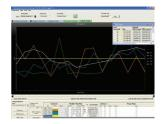
Flexible, reliable switching and data acquisition system in one compact, economical box



- Eight-slot mainframe, choice of 21-plug-in modules
- Up to 560 2-wire mux or 4096 matrix cross-points in one mainframe
- Built-in DMM with 6½ digits (22 bits) of resolution
- Scan rates of up to 1000 channels/second
- Standard LAN, USB, and GPIB connectivity to PC
- Easy remote access with built-in Web interface
- Priced up to 40% less than comparable module solutions in VXI or PXI
- Includes BenchLink Data Logger software to configure and control tests, display results and move data for further analysis

www.keysight.com/find/34980A

Model	Description		Description						
34980A	8-slot mainframe with optional internal 6% digit DMM and 500k reading non-v	olatile memory with timestamp							
	I								
Plug-in Modules	Description	Max Voltage	Switch/Carry Current	Scan ch/sec					
Low-frequency mu	Itiplexers	- I	1	-					
34921A	40-channel armature mux w/ low thermal offset	±300 V	1A/2A	100					
34922A	70-channel armature mux	±300 V	1A/2A	100					
34923A	40 / 80-channel reed mux	±150 V	0.5A/1.5A	500					
34924A	70-channel reed mux	±150 V	0.5A/1.5A	500					
34925A	40 / 80-channel optically isolated FET multiplexer	±80 V	0.02A	1000					
Low-frequency ma	trix switches	- 1	,						
34931A	Dual 4x8 armature matrix	±300 V	1A/2A	100					
34932A	Dual 4x16 armature matrix	±300 V	1A/2A	100					
34933A	Dual/Quad 4x8 reed matrix	±150 V	0.5A/1.5A	500					
34934A	Quad 4x32 reed matrix	±100 V	0.5A/0.5A	500					
Low-frequency GP	/actuator switches	- 1							
34937A	28-channel Form C and 4-channel Form A	±300 V/±250 VAC	1A/2A /5 A	NA					
34938A	20-channel 5-amp Form A	±250 VAC	5A/8A	NA					
34939A	64-channels Form A	±100 VAC	1A/2A	NA					
RF and microwave	modules	Insertion Loss	Isolation	Frequency Range					
34941A	Quad 1x4 50 ohm 3 GHz RF multiplexer	0.6 dB	> 58 dB	3 GHz					
34942A	Quad 1x4 75 ohm 1.5 GHz RF multiplexer	0.6 dB	> 60 dB	1.5 GHz					
34945A/EXT	Microwave switch/attenuator driver	Can drive up to 64 external swite Expand with additional 34945EX		T and is expandable up to 8 34945EXTs					
34946A	Dual 1x2 SPDT terminated microwave switch 4GHz, 20GHz or 26.5GHz	< 0.42 dB < 0.69 dB < 0.8 dB	> 85 dB > 67 dB < 60 dB	< 1.15 < 1.30 < 1.6					
34947A	Triple 1x2 SPDT unterminated microwave switch 4GHz, 20GHz or 26.5GHz	< 0.42 dB < 0.69 dB < 0.8 dB	> 85 dB > 67 dB < 60 dB	< 1.15 < 1.30 < 1.6					
System control mo	lules		·						
34950A	64-bit digital I/O with memory and counter	Eight 8-bit digital I/O channels with programmable polarity, handshaking protocols and pattern memo							
34951A	4-channel isolated D/A converter with waveform memory	C voltage up to \pm 16 V or DC cur	rent up to \pm 20 mA. 16 bits wavefor	orms with a 200 kHz update rate					
34952A	Multifunction module with 32-bit DIO, 2-ch D/A and totalizer	Four 8-bit digital I/O channels, two \pm 12-V analog outputs, and a 100 kHz gated totalizer							
34959A	Breadboard module	Create your own custom designs with +12 V and +5 V supplies, 16 GPIO and 28 relay drive lines							



Keysight 34832A BenchLink Data Logger Pro software allows for advanced data logging and decision making without programming.

www.keysight.com/find/34980A

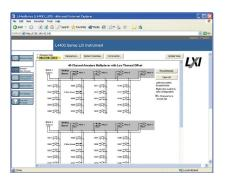
L4400 Series LXI Switching and Control

High-performance switching and system control in a compact, self-contained LXI instrument



- LXI Class C Compliant
- Small, 1U, half-rack size
- Built-in Ethernet connectivity
- Fully-featured graphical Web interface
- Standard Dsub connectors for flexible connection options
- Software drivers for most common programming environments

Model	Description							
L4400 Series	A broad range of functionality to meet a wide variety of applications needs in design verification, automated test and data acquisition							
	Description	Max Voltage	Max Current	Scan ch/sec				
Low Frequency	Switching							
L4421A	40 Channel Armature	±300 V	1 A	100				
L4433A	Dual/Quad 4 x 8 Reed Matrix	±150 V	0.5 A	500				
L4437A	28 Channel Form C 4 Channel Form A	300 V 30 VDC/250 VAC						
RF and Microwa	ave Switching							
L4445A	Microwave Switch/Attenuator Driver	Drive up to 64 extern 32 SPDT switches, 8 8 attenuators, or cus	multiport switches,					
System Measur	ement and Control							
L4450A	64-Bit Digital I/O with Memory and Counter	thresholds up to 5 V pattern memory. Two	Eight 8-bit digital I/O channels with programmable polarity, thresholds up to 5 V with handshaking protocols and 128 kbyte pattern memory. Two 10 MHz frequency counters and programmable clock output					
L4451A	4 Channel Isolated D/A Converter with Memory	output waveforms w	Output DCV up to ± 16 V or DC current up to ± 20 mA, output waveforms w/200 kHz update rate and 16 bit resolution 500 k memory for waveform clock output					
L4452A	Multifunction		Four 8-bit digital I/O channels, 2 Channel ±12 V analog output 100 kHz gated totalizer					



Web interface makes it easy to set up, troubleshoot and maintain your test remotely

Options and Accessories

- Option GPIB adds GPIB interface
- Option OBO deletes printed manual set, full documentation included on CD ROM
- Option ABA printed English manual set
- 349xxT terminal blocks for connections
- Y1160A rack mount kit
- Y1135A Y1142A twisted pair cables & connector kits

USB Switching & Data Acquisition

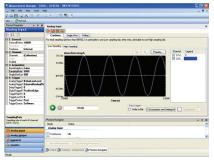
Flexible choice for data logging, measurement or monitoring in a broad range of industries



- Standalone and modular capabilities
- Up to 3 MSa/s sampling rate (single channel; U2331A)
- Up to 384 channels when used in U2781A chassis
- Powerful analog and digital triggering capabilities
- 24-bit programmable digital I/O
- Plug-and-play installation and configuration
- High-speed USB 2.0 (480MBit/s)

www.keysight.com/find/usbdaq

Model	Description						
U2781A	USB Modula	USB Modular instrument chassis					
U2300A Series U	SB Multifunctio	on DAQ, USB I	Plug-in or Standalone Mo	dules			
Model	Channe	l Count	Max Sampling Rate	(kSa/s)		Resolution (bits)	
	Analog input	Analog output	Analog input	Analog output	Analog input		Analog output
Basic Multifuncti	ion DAQ						
U2351A	16 SE/8 DI	2	250	1000	16		16
U2352A	16 SE/8 DI	-	250	-	16		-
U2353A	16 SE/8 DI	2	500	1000	16		16
U2354A	16 SE/8 DI	-	500		16		-
Basic Multifuncti	ion DAQ						
U2355A	64 SE/32 DI	2	250	1000	16		12
U2356A	64 SE/32 DI	2	500	1000	16		12
U2331A	64 SE/32 DI	2	1000 (multiple channels) 3000 (single channel)	1000	12		12



Keysight Measurement Manager application user interface

Model Channel Count Max Input Voltage U2802A 31 10 V

USB Matrix Switch

Thermocouple Input Signal Conditioners

Model	Description	Max Inputs/Outputs (V, I)	Speed/ Frequency	Channels/ Crosspoints
U2751A	Multiplexer 2-Wire	42VDC (used standalone) 180VDC (used with cardcage U2781A) 2A	60 ch/sec	32 two-wire crosspoints (4x8)

Thermocouple Types Supported

J, K, R, S, T, N, E, and B

Options

- U2901A Terminal block and SCSI-II 68-pin connector with 1 meter cable for U2300 series
- U2902A Terminal block and SCSI-II 68-pin connector with 2 meter cable for U2300 series
- U2922A 32 channel Terminal block for U2751A

www.keysight.com/find/usbdaq

3499 Switch Family

The Keysight 3499 gets high marks in ATE environments worldwide



- Affordable, scalable switching platform with 21 modules to choose form
- 2, 5 and 14-slot Mainframes
- Intuitive, self-guiding front panel interface
- Scan up to 350 ch/sec
- GPIB and RS-232 interfaces
- Built-in Digital I/O

Model	Description	Description						
3499A	5-Slot Switch/Control Mainframe							
3499B	2-Slot Switch/Control Ma	2-Slot Switch/Control Mainframe						
3499C	9/14-Slot Switch/Contro	l Mainframe						
Plug-in Module	Description		Maximum Voltage		Maximu	ım Current	Bandwidth	
Multiplexers								
N2260A	40-channel		200 V		1 A		10 MHz	
V2266A	40-channel		200 V		0.5 A		40 MHz	
14470A	10-channel		250 V		2 A		10 MHz	
4470D	20-channel		250 V		2 A		10 MHz	
General-purpose S	witches		-				ł	
V2261A	40-channel		200 V		1 A		10 MHz	
N2267A	8-channel		250 V		8 A		20 MHz	
14471A	10-channel		250 V		2 A		10 MHz	
14471D	20-channel		250 V		1 A		10 MHz	
Matrix Switches	I				1			
V2262A	4 x 8 matrix		200 V		1 A		10 MHz	
14473A	4 x 4 matrix		250 V		2 A		10 MHz	
Digital I/O Modul	25						ł	
V2263A	32-bit TTL		42 V		0.6 A		NA	
14474A	16-bit TTL		30 V		0.125 A		NA	
Nultifunction Mod	lules							
V2264A	12 GP		200 V		1 A		10 MHz	
	3 GP		125 V		5 A 0.6		10 MHz	
	16-bit DIO		42 V				NA	
RF & Microwave I	Aodules		1					
Plug-in Modules	Description	Insertion Loss	Cross talk	SWR		Bandwidth	Impedance	
N2268A	Dual 1 x 4	<0.35 dB	<-64 dB	<1.20		3.0 GHz	50 Ω	
N2272A	Single 1 x 9	<0.5 dB	<-75 dB	<1.20		1.0 GHz	50 Ω	
V2276A	Dual 1 x 6	<0.36 dB	<-100 dB	<1.20		26.5 GHz	50 Ω	
14472A	Dual 1 x 4	<0.75 dB	<-85 dB	<1.12		300 MHz	50 Ω	
14478A	Dual 1 x 4	<1.1 dB	<-70 dB	<1.35		1.3 GHz	50 Ω	
14478B	Dual 1 x 4	<1.1 dB	<-70 dB	<1.35		1.3 GHz	75 Ω	
14476A	Triple 1 x 2	<0.25 dB	<-90 dB	<1.15		18 GHz	50 Ω	
14476B	Polou driver con support	1 2 miarouvovo ouvitaboo	Technical anana danana	inical specs depend on the mounted relays				

44476B Relay driver can support 2 microwave switches. Technical specs depend on the mounted relays

PXI Switch Modules

Experience fast reliable switching in a variety of configurations





Select from General Purpose, Matrix, Multiplexer and RF Switch modules for your switch test system. Add Digital I/O to your test system with the M9187A module.

- Optional connector blocks and cables
- Software driver support the most common programming environments (IVI-COM, IVI-C, LabVIEW)
- Soft front panels
- Keysight connections expert

M9018A 18 Slot PXIe Chassis

- Advanced PCIe switch fabric that operates up to Gen 2 speeds and provides twelve x4 and four x8 links to module slots
- Backplane speeds of up to a 4 GB/s data rate from external controller to PXIe module slots
- Innovative cooling design that allows chassis to fit into 4U of rack space in most cases

General Purpose PXI Switch Modules

- Up to 100 channels or amature relays
- Power relay module switches heavy loads with up to 300W (DC resistive load)/125W (AD resistive load)

Matrix PXI Switch Modules

- Up to 256 2-wire crosspoints
- High-speed, long-life reed relays or higher power armature relay

Multiplexer PXI Switch Modules

- High-speed, long-life reed relays or higher power armature relays
- Modules operate in break-before-make mode
- Up to 128 channels in a single module

RF PXI Switch Modules

- Modern RF relay technology delivers low insertion loss and VSWR
- Reliable switch path design for repeatable RF performance

Digital I/O PXI Modules

- 32 input channels and 32 output channels
- 100 V input protection and fully protected outputs











Options and Accessories

M9130A, M9120A, M9187A

	Y1181A*	PXI connector block: 78 pin, shielded, female DSub				
	Y1187A	PXI connector cable: 78 pin, male to female, 1 meter				
	Y1188A	PXI connector cable 78 pin, male to female, 2 meter				
M9131A, M9133A, M9121A, M9101A, M9102A, M9103A						
	Y1182A*	PXI connector block: 200 pin, shielded, male				
	Y1189A	PXI connector cable: 200 pin, male to female, 1 meter				
	Y1190A	PXI connector cable: 200 pin, male to female, 2 meter				
	M9135A					
	Y1191A*	PXI power cable: 20 pin, female to unterminated, 1 meter				
	Y1192A	PXI power cable: 20 pin, female to unterminted, 2 meter				
	Y1193A	PXI power connector: 20 pin, female (universal), solder pin				
	M9122A					
	Y1180A*	PXI connector block: 50 pin female DSub				
	Y1185A	PXI connector cable: 50 pin, male to female, 1 meter				
	Y1186A	PXI connector cable: 50 pin, male to female, 2 meter				

	Description	Number of slots	Height	Data bandwidth
PXI Mainframe)			
M9018A	18-slot PXIe Chassis	16 PXIe Hybrid slots	4U	8 GB/sec
	Description	Switch Speed	Max voltage	Max Switch/ Carry Current
General Purpos	se Switch Modules	owitch opeen		Max Switch/ Sarry Surrent
M9130A	26 Ch, SPDT, armature relays	3 ms	Contact Factory	2A/2A
M9131A	64 Ch, SPDT, reed relays	250 µs	100V	1A/1A
VI9132A	50 Ch, SPDT, reed relays	0.5 ms	100V	1A/1A
VI9133A	100 Ch, SPDT, reed relays	0.5 ms	100V	1A/1A
/I9135A	20 Ch, SPDT, 10A, 300W	10.5 ms	Contact Factory	10A/10A
Aatrix Switch	Modules			
VI9120A	4x32, 2-wire armature relays	3 ms	125V	2A/2A
VI9121A	4x64, 2-wire reed relays	1 ms	100V	0.5A/0.5A
M9122A	8x32, 1-wire armature relays	3 ms	Contact Factory	2A/2A
/lultiplexer Sv	vitch Modules		 	
/19101A	64 Ch, 2-wire, reed relays	500 µsec	100V	0.5A/1.0A
/19102A	128 Ch, 1-wire, reed relays	500 µsec	100V	0.5A/1.0A
VI9103A	99 Ch, 2-wire, armeture relays	3 ms	100V	1A/1A
	Description	Insertion loss (typical)	Isolation (typical)	VSWR (typical)
RF Switch Mo		· · ·		
VI9128A	RF Matrix 300 MHz, 50 Ω	2 dB @ 300MHz	40 dB @ 300MHz	2:1 @ 300 MHz
/19146A	RF Multiplexer 3 GHz, 50 Ω	1.0 dB @ 3 GHz	47 dB @ 3 GHz	1.3:1 @ 3 GHz
/I9147A	RF Multiplexer 3 GHz, 50 Ω	1.0 dB @ 3 GHz	43 dB @ 3 GHz	1.4:1 @ 3 GHz
/19148A	RF Multiplexer 3 GHz, 50 Ω	0.8 dB @ 3 GHz	45 dB @ 3 GHz	1.25:1 @ 3 GHz
/19149A	RF Multiplexer 3 GHz, 50 Ω	1.2 dB @ 3 GHz	40 dB @ 3 GHz	1.5:1 @ 3 GHz
/19150A	RF Multiplexer 3 GHz, 75 Ω	1.0 dB @ 3 GHz	45 dB @ 3 GHz	1.5:1 @ 3 GHz
VI9151A	RF Multiplexer 3 GHz, 75 Ω	1.1 dB @ 3 GHz	40 dB @ 3 GHz	1.55:1 @ 3 GHz
VI9152A	RF Multiplexer 3 GHz, 75 Ω	1.0 dB @ 3 GHz	45 dB @ 3 GHz	1.6:1 @ 3 GHz
/19153A	RF Multiplexer 3 GHz, 75 Ω	1.2 dB @ 3 GHz	40 dB @ 3 GHz	1.55:1 @ 3 GHz
VI9128A	RF Matrix 300 MHz, 50 Ω	2 dB @ 300MHz	40 dB @ 300MHz	2:1 @ 300 MHz
	Description	Switch speed	Inputs	Outputs
Digital I/O Mo	• • • • • • • • • • • • • • • • • • •			
M9187A	32 inputs, 32 outputs, 0.3V to 50V	1.3 ms	Up to 50V	Source .04A Sink 0.5A

VXI Switches

A wide choice of modules for when you need high-performance, high-density switching



- Modular architecture allows for high-performance signal connections in the same platform as your VXIbus-based signal stimulus and measurement instruments
- Easily configured to over switching 3,000 channels
- Scan up to 13,000 ch/sec
- Wide selection of modules including multiplexers, general purpose, matrix and RF/Microwave switching
- GPIB and Firewire interfaces

Plug-in modules	Description	Туре	Max volts/current	Scan ch/sec
Multiplexers				
E1345A	16-Channel Low-Offset Relay Multiplexer	B-VXI	120V, 50mA	600 ch/s
E1347A	16-Channel T/C Low-Offset Relay Multiplexer	B-VXI	120V, 50mA	600 ch/s
E1352A	32-Channel Single-Ended FET Multiplexer	B-VXI	16V, 1mA	13000 ch/s
E1460A	64-Channel Relay Multiplexer	C-VXI	250V, 1A	72 ch/s
E1476A	64-Channel 3-wire T/C Relay Multiplexer	C-VXI	120V, 35mA	333 ch/s
E8460A	256-Channel High-Density Reed Relay Multiplexer	C-VXI	200V, 500mA	n/a
E8462A	256-Channel High-Density Relay Multiplexer	C-VXI	250V, 2A	n/a
General-purpose S	witches			
E1364A	16-channel Form A	B-VXI	250V, 1A	n/a
E8462A	256-Channel High-Density Relay Multiplexer	C-VXI	250V, 2A	n/a
E1442A	64-Channel Form C or Form A Switch	C-VXI	150V, 1A	n/a
E1463A	32-Channel, 5 Amp, Form C VXI Switch	C-VXI	125V, 5A	n/a
E8480A	40-Channel, 12 Amp General Purpose Switch	C-VXI	150V, 12A	n/a
Matrix Switches	•			
E1465A	16 x 16 Relay Matrix Switch	C-VXI	200V, 1A	n/a
E1466A	4 x 64 Relay Matrix Switch	C-VXI	200V, 1A	n/a
E1467A	8 x 32 Relay Matrix Switch	C-VXI	200V, 1A	n/a
E1468A	8 x 8 Relay Matrix Switch	C-VXI	250V, 1A	n/a
RF/Microwave Sv	vitches			
E1366A	Dual 1x4 50 Ohm, RF Multiplexer	B-VXI	42V, 1A	1.3 GHz
E1368A	18 GHz Microwave Switch (3 channels)	B-VXI	30V, 1A	18GHz
E1369A	Microwave Switch/Step Attenuator Driver	B-VXI	n/a	n/a
E1370A	Microwave Switch/Step Attenuator Driver	B-VXI	n/a	n/a
E1472A	Six 1 x 4 50 Ohm, RF Multiplexer	C-VXI	42V, 1A	1.3 GHz
E1473A	Six 1 x 4, 50 Ohm RF Multiplexer Expander	C-VXI	42V, 1A	1.3 GHz
E1474A	Six 1 x 4, 75 Ohm RF Multiplexer	C-VXI	42V, 1A	1.3 GHz
E1475A	Six 1 x 4, 75 RF Multiplexer Expander	C-VXI	42V, 1A	1.3 GHz
E1339A	72-Channel Digital Output/Relay Driver	C-VXI	Na	na

Electromechanical Switches

Superior performance with guaranteed specifications to 50 GHz

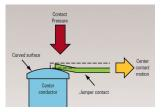


- High reliability and exceptional repeatability ensure excellent measurement accuracy
- Excellent RF specifications optimize your test system capability
- Broad selection of switches provides configuration flexibility for various applications

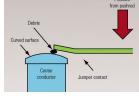
Electromechanical switches							
Frequency Configuration	SPDT	SP3T	SP4T	SP5T	SP6T	Bypass	Transfer
DC to 4 GHz							
DC to 18 GHz							
DC to 20 GHz							
DC to 26.5 GHz							
DC to 40 GHz							
DC to 50 GHz							

Keysight's electromechanical switch product offerings

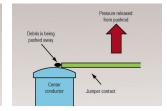
	-	
Terminated	High performance	Low cost
SPDT	N1810TL	8762A/B/C/F
SP4T	87104A/B/C/D	L7104A/B/C/D
SP6T	87106A/B/C/D	L7106A/B/C/D
Bypass	N1811TL	8763A/B/C
Unterminated	High performance	Low cost
SPDT	N1810UL	8765A/B/C/D/F
SP4T	8767K	L7204A/B/C
SP6T	8769K	L7206A/B/C
Bypass	N1812UL	8764A/B/C
Transfer	87222C/D/E	L7222C



EM switch mating configuration illustrating microscopic wiping



A pice of small debris is stuck on the surface of center conductor



Debris is wiped from the surface

Guaranteed Performance

<0.03 dB insertion loss repeatability guaranteed for 2 or 5 million cycles

Long Operation Life

5 or 10 million cycles (typical)

Flexible Configurations

- SPDT, SP4T, SP6T
- Bypass and transfer
- Terminated and unterminated

High Isolation

Typically > 85 dB at 26.5 GHz

Low SWR

Minimize measurement uncertainty

Unique Design

Wiping action mechanism eliminates particle buildup to ensure reliable switching

Broad Frequency Range

DC to 4, 20, 26.5, 40, or 50 GHz

Solid State Switches

High speed, long life solid state switches to 50 GHz



- Superior performance with high isolation
- Fast switching speed across a broad operating frequency range
- Safe, accurate test for sensitive RFIC components

Frequency		FET Hybrid			PIN Diode	
Configuration	SPDT	SP4T	Transfer	SPDT	SP4T	Transfer
300 kHz to 8 GHz						
100 MHz to 8 GHz						
300 kHz to 18 GHz						
100 MHz to 18 GHz						
45 MHz to 50 GHz						
	ferings			•		
45 Winz to 50 GHz t's solid state switch product of Frequency	fferings SPDT	FET Hybrid SP4T	Transfer	SPDT	PIN Diode SP4T	Transfer
t's solid state switch product of			Transfer U9400A	-	PIN Diode	Transfe
t's solid state switch product of Frequency	SPDT			-	PIN Diode	Transfer P9400A
t's solid state switch product of Frequency 300 kHz to 8 GHz	SPDT			SPDT	PIN Diode SP4T	
t's solid state switch product of Frequency 300 kHz to 8 GHz 100 MHz to 8 GHz	U9397A		U9400A	SPDT	PIN Diode SP4T	

Fast Switching Speed 350 µs (typical)

High Isolation

>100 dB at 8 GHz

Low Video Leakage

Prevent damage to sensitive components

Broad Frequency Range

- From kHz to 8, 18 or 50 GHz
- Low frequency testing

Low SWR

Minimize measurement uncertainty

Exceptionally Long Operating Life

Switch Drivers

Completing your switch solutions with switch drivers



- Flexible, standalone switch drivers
- Quickly and easily connect to your switches
- Control from just a few to over 256 high frequency switches
- Use on the bench or in an ATE environment
- LAN, GPIB and RS-232 interfaces

Switch Driver Quick Selection Chart

Feature	11713B/C	L4445A	L4490/91A	34980A with 34945A	U2121
Front panel control	Yes	No	No	Yes	No
LCD display	Yes	No	No	Yes	No
Application	Bench-top and ATE in fixture	ATE with switches in fixture	ATE with switches in rack	ATE with mixed signal needs	Small ATE
Capacity	Up to 20 channels	32 channels standard expandable to 256 switches	32 channels standard; expandable to 64 switches	32 channels standard; expandable to 256 switches	5 SPDT switches
Physical size	2½U	1U, ½ rack	2U/4U	3U mainframe	154 mm x 120 mm x 32.6 mm
Voltage supply ¹	5 V, 15 V, 24 V	24 V (external power supply needed for 5 V and 15 V)	5 V, 12 V, 24 V	24 V (external power supply needed for 5 V and 15 V)	5V, 24V
Connectivity	GPIB, USB, LAN (LXI Class C)	LAN (optional GPIB) (LXI Class C)	GPIB, LAN (LXI Class C)	GPIB, USB, LAN (LXI Class C)	USB



U2121A USB Digital IO with RF Switching Options

¹ All switch drivers are programmable to 30 V with an external power supply



11713B/C Attenuator/Switch Driver

L449XA RF Switch Platforms

Shorten your custom switch matrix development time with a robust, reliable solution



- Flexible and easily configurable switch mounting system for a robust and reliable signal routing system
- 3D models for quick layout and documentation of RF switches and cables
- Graphical Web interface for quick setup, troubleshooting and support
- Easy connection and control of all the most popular microwave switches and attenuators
- Effective switch management with user-defined sequences, relay counter, exclude lists, and switch closure verification
- Software drivers for all the most common programming environments
- LXI compliance includes Web interface and built-in Ethernet connectivity

www.keysight.com/find/L4490A

The L449xA RF Switch Platforms provide the tools for Engineers to build their own custom switch solution. These platforms include power, switch drive control and space to mount all the most popular switches, attenuators and other signal conditioning components.

	L4490A	L4491A
Height	2U	40
Control Lines	64	64 to 128
Power Supply	5 V, 12 V, 24 V	5 V, 12 V, 24 V
24VDC Current Available	600 mA	600 mA
Sequence Memory	512 K, non volatile	512 K, non volatile
Connectivity	LAN, GPIB	LAN, GPIB
Drivers	IVI-C, IVI-Com, LabView	IVI-C, IVI-Com, LabView



L4491A RF Switch Platform configured as a 4 X 4 matrix



Options and Accessories

- Y1150A-Y1156A Distribution boards for routing control signals to RF/ μW switches and attenuators
- Y1170A-Y1175A Bracket/ribbon cable kits for mounting switches and attenuators in L4490A/91A.

Easily service and replace components

www.keysight.com/find/L4491A

Custom Switch Solutions

Custom RF switch solutions from Keysight



- Aerospace/Defense and Wireless RF/microwave designed switching and signal conditioning solutions
- Deep expertise in RF/microwave instrumentation and measurement science
- Optimal solutions for switch matrices
- Cost effective solutions designed for specific applications
- Experienced system service and support

www.keysight.com/find/switchmatrix

Specifications

Attribute	Specifications and Descriptions
Frequency Range	DC to 70 GHz
RF Switching	Mechanical or solid state switches from Keysight or 3rd party
RF Power	μW to kW
RF Signal conditioning	Couplers, attenuators (fixed and variable), isolators, circulators, terminators, amplifiers, etc. Selected for frequency and power requirements
Design parameters	Isolation, Insertion loss, VSWR, reliability and repeatability as well as serviceability
Switch control	LXI, SCPI over LAN, GPIB or custom
Connectors	All standard types (N, SMA, 3.5 mm 2.92mm, etc.)
Packaging	Rack mount, bench top, ruggedized/mobile Custom front panel display available
Testing	Full RF path characterization
Documentation	Standard reference manual with test data, parts list and, and programming information comes.





Options and Accessories

- Custom or standard chassis enclosures
- Flexible or semi-rigid cables
- Available front panel options showing RF schematic with LED active path indicators
- Complete RF path characterization data (S parameters)
- Position read-back for automated systems
- Built in fault isolation capability
- Embedded calibration and calibration verification capability



Keysight Custom Switch Solutions

www.keysight.com/find/switchmatrix

The Move is On.

More and more companies are moving their test systems to the LAN eXtensions for Instrumentation (LXI) platform. As test engineers have discovered how easy it is to create and reconfigure test systems with LXI, momentum for this new standard has grown worldwide.

Using LXI to boost throughput in semiconductor manufacturing

Every millisecond counts when testing semiconductor devices used in cellular phones. For one multinational manufacturer, an LXI-based test system shaved 2800 ms off the time required to test W-CDMA power amplifier ICs.

http://cp.literature.keysight.com/litweb/pdf/5989-6616EN.pdf









Now is the time to make sure your future test systems are LXI compliant. With the broadest selection of LXI instruments in the industry, Keysight will help you make the move. LXI delivers real benefits now, plus flexibility for the future.



LXI provides flexibility for testing automobile antenna amplifiers

LXinstruments recently built a system for testing automotive antenna amplifiers for a German automobile manufacturer. The LXI-based test system gave the car manufacturer the flexibility it needs to adapt to changing requirements.

http://cp.literature.keysight.com/litweb/pdf/5989-6398EN.pdf

Free tools to help you gain momentum in LXI:

Take advantage of these tools to help you simplify system integration.

- Test System Developers Guide
- Keysight Open Brochure
- LXI Fundamentals Poster

Visit the Web site to order the CD that contains these tools and more!

New Keysight LXI Digitizers with highperformance front-ends and on-board measurements to save you time

The Keysight L4532A and L4534A 20 MSa/s LXI digitizers offer 2 or 4 input channels in a stand-alone LXI format. These New LXI digitizers feature individually isolated inputs with an A/D converter per channel to ensure accurate waveform acquisition and measurements.

- 20 M Samples per second
- 16-bit ADC Simultaneous sampling
- ±250 mV to ±250 V Isolated inputs
- Standard 32 MS/Ch or Extended 128 MS/Ch memory
- On-board measurements
- Built-in Web Interface
- Gigabit LAN and USB interfaces



www.keysight.com/find/lxidigitizer

myKeysight

myKeysight

yiteysigint

www.axiestandard.org

www.lxistandard.org

www.keysight.com/find/mykeysight A personalized view into the information most relevant to you.

AYI.



Web inside your test systems. Keysight is a founding member of the LXI consortium.

PXI



www.pxisa.org

PCI eXtensions for Instrumentation (PXI) modular instrumentation delivers a rugged, PC-based high-performance measurement and automation system.

semiconductor test. Keysight is a founding member of the AXIe consortium.

AdvancedTCA® Extensions for Instrumentation and Test (AXIe) is an open standard that extends the AdvancedTCA for general purpose and

LAN eXtensions for Instruments puts the power of Ethernet and the

Three-Year Warranty

www.keysight.com/find/ThreeYearWarranty

Keysight's commitment to superior product quality and lower total cost of ownership. The only test and measurement company with three-year warranty standard on all instruments, worldwide.

Keysight Assurance Plans

www.keysight.com/find/AssurancePlans

Up to five years of protection and no budgetary surprises to ensure your instruments are operating to specification so you can rely on accurate measurements.



www.keysight.com/quality

Keysight Electronic Measurement Group DEKRA Certified ISO 9001:2008 Quality Management System

Keysight Channel Partners

www.keysight.com/find/channelpartners

Get the best of both worlds: Keysight's measurement expertise and product breadth, combined with channel partner convenience.

www.keysight.com/find/modules

For more information on Keysight Technologies' products, applications or services, please contact your local Keysight office. The complete list is available at: www.keysight.com/find/contactus

Americas

Canada	(877) 894 4414
Brazil	55 11 33 51 7010
Mexico	001 800 254 2440
United States	(800) 829 4444

Asia Pacific

Australia	1 800 629 485
China	800 810 0189
Hong Kong	800 938 693
India	1 800 112 929
Japan	0120 (421) 345
Korea	080 769 0800
Malaysia	1 800 888 848
Signapore	1 800 375 8100
Taiwan	0800 047 866
Other AP Countries	(65) 6375 8100

Europe & Middle East

United Kingdom

For other unlisted countries: www.keysight.com/find/contactus (BP-05-12-14)

0800 0260637



This information is subject to change without notice. © Keysight Technologies, 2012 - 2014 Published in USA, August 2, 2014 5989-9872EN www.keysight.com